Modeling With Joint Compound





By: John Grosner

3 Uses

- Brick building's concrete mortar lines
- 2. Concrete/ashpalt roads & grade crossings
- 3. Tree trunks



Mortar Lines



Roads



Tree Trunks



Applying Mortar

Materials needed: joint compound mixing bowls paint brush water




















Wipe with damp paper towel












Roads & RR Crossing



Basic tools

needed





















When working with joint compound always try to keep one putty knife CLEAN !!!

Or this may result
















Flangeways




















Tree Trunks

Detailing the trunk



Bark color & texture

















And with some creativity and patience....



A work in progress..





The End (for now)